






A World of Talent

Employment Statistics 2018 MBA Programme



The Business School for the World®



CONTENTS

Introduction	02
A World of Talent	03
Profile of 2018 INSEAD MBA Graduates	06
Full-time Jobs and Compensation Trends	07
Job Locations	10
Career Changes	11
Compensation Trends by Region and Country	13
Management Consulting	15
Financial Services	18
Technology, Media & Telecommunications (TMT)	21
Corporate Sectors (excluding TMT)	25
• Entrepreneurship	30
Summer Internships/Projects and Compensation Trends	31
Monthly Base Salaries	32
Employers of 2018 INSEAD MBA Graduates	34
Top Employers	34
Working with the Career Development Centre	35
List of Recruiting Companies	37



FROM THE DIRECTOR



INSEAD saw a record 91% of our MBA students (December 2017 and July 2018 graduates) receiving an offer three months post-graduation as compared to 90% in 2017, and 89% in 2016.

The median annual base salary and median sign-on bonus also saw increases from the previous year at US\$ 109,800 and US\$ 27,000 respectively. INSEAD, as the business school for the world, maintained its diverse and global footprint; our graduates accepted offers in 65 countries.

Consulting firms remain very attractive with 36% of students deciding to join this sector (36% new hires and 16% remaining in the industry, making it 52% in total). This is a result of growing offering of tech and business transformation-related projects, as well as new opportunities in APAC and Southern and Eastern Europe. We observed an increasing interest from scale-ups to engage with our talent, given the complementary skill set our students bring to fuel their expansion plans. The Financial Services sector saw an increase of 2%: 2018 students benefited from a comprehensive preparation process for Investment Banking, as well as from access to lateral roles through the excellent INSEAD network. Within the Corporate Sectors and Technology, Media and Telecommunications sector, more companies were offering leadership development programmes in 2018, and we noticed new roles emerging such as Chief of Staff: International Growth Manager/ Consultant; Lead, Project & Change Management.

In 2018, INSEAD inaugurated the Hoffmann Global Institute for Business and Society to shape new theories, business models and responsible leaders that address global challenges. The Career Development Centre supports students' many initiatives to learn and gain exposure to our alumni and recruiting partners who see "business as a force for good". A group of students from the 18D class went on the Summer Start-up Tour to visit tech-for-good businesses from various sectors including education, energy, fintech, food and healthcare.

With the changing job market, the Career
Development Centre team remains very focused
on the transformative partnership we offer to
students to best prepare for lifelong career
management: from reflecting, communicating
and proving value, to building relationships and
finding the right fit. We engage with almost 1200
recruiting partners, with experts of the Future of
Work and with our alumni, to empower and prepare
students for this change. We are proud to work with
students who are committed to having an impact on
the business world, and we thank our recruiters for
acknowledging their value propositions.

And Corret Loinsot

Agnès Cosnier-Loigerot

Global Director, Career Development Centre INSEAD

A WORLD OF TALENT

Leadership positions in major international rankings. Our campuses in Europe, Asia and Middle East provide graduates with a global perspective.

Bloomberg Businessweek

International MBA.

Poets&Quants

International MBA ranking,

Financial Times

#2 Global MBA Programme ranking, 2018

Financial Times 500 CEOs

in total number of Fortune 500 CEOs who are INSEAD Alumni

Forbes

Highest Return on Investment of any #2 Highest Keturn on investment MBA Programme in the world, 2017



of participants transfer between campuses during the year.



Total number of nationalities

Students went to work in



countries



709

Average GMAT Score (2018)

SUCCESSFUL SOCIAL VENTURE FOUNDED BY INSEAD GRADUATE

PeoplePods is a corporate solution to provide dignified co-living communities for migrant workers in Southeast Asia. It was co-founded by an INSEAD student who won the 1st Place Thomas C. Barry Prize and the Coromandel Social Impact Prize at the 35th INSEAD Venture Competition in December 2017. The initial feasibility study was made possible by the INSEAD Social Stipend. The concept also won the 2017 Kellogg Real Estate Venture Competition, and was awarded the Nudge Global Impact Award 2018 at the International Court of Justice, The Hague for focusing on the UN Sustainable Development Goals.



PeoplePods founders (Anacelle Bautista and Daniel Layug, MBA'17D) hold the IVC prize cheque that partly funded the development of the building in the background

Social Impact



students pursued summer internships and full-time roles in the Social Impact field across all sectors (Management Consulting, Financial Services, Corporate Sectors and TMT*)

Note:

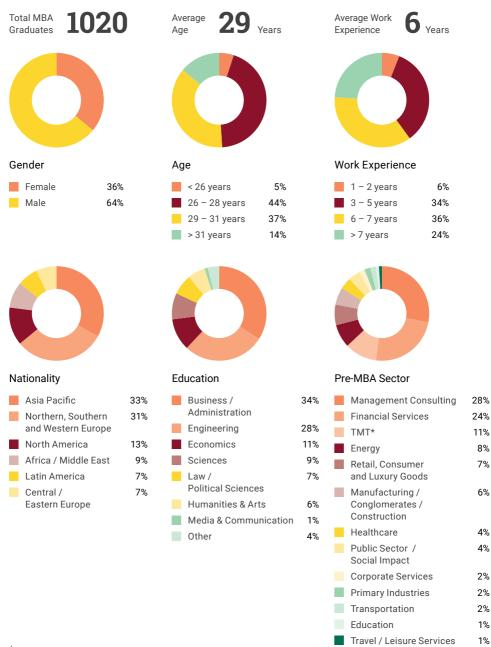
MBA students can benefit from the INSEAD Social Impact Award (for internships) and Loan Assistance Award (for Full-Time jobs) if they accept employment with an organisation registered as a not-for-profit organisation, NGO, public sector organisation, for-profit social venture, or social investment firm.

^{*} Technology, Media & Telecommunications.



PROFILE OF 2018

INSEAD MBA Graduates



^{*} TMT includes: E-Commerce / Internet / Media / Entertainment & Advertising, Information Technology / Telecommunication.

FULL-TIME JOBS

and Compensation Trends

1020





985



participants in the two classes completed the INSEAD MBA programme in December 2017 and July 2018

responded to the **Employment Statistics** survey

participated in formal recruitment activities

91%







reported having received at least one job offer 3 months after their graduation date

gave us details of their career decision

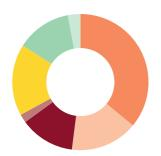
reported full salary information



How did they find their job?

	#	%
Career Development Centre & Alumni Network	460	55%
Returnees and / or Sponsored Students	175	21%
Own contacts	94	11%
Summer Internship*	76	9%
Creating own company	29	4%
Total	834	100%

Summer Internship is only open to the December class (2 months, July-August). Considering December class only, 18% found their job via summer internship.



Career decisions by sector group



^{*} Returnees are former employees returning to the organisation after graduation.

Leadership Development Programme

10% of graduates joined a Leadership Development Programme.



















































IW50 SUMMIT

Bringing greater attention to gender imbalance while recognising 50 years of women at INSEAD. – 29 June 2018









JOB LOCATIONS

65 countries of employment post-graduation



No single country accounted for more than 17% of jobs accepted

CAREER CHANGES

An Appetite for Change



78%

changed sector or country or function



26%

changed all 3 dimensions



51%

changed country



49%

changed sector

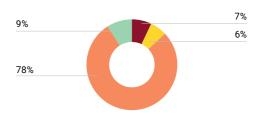


59%

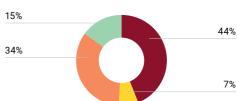
changed function

Changes of Business Sector

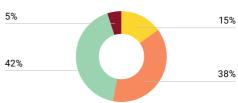
Before INSEAD Former Consultants



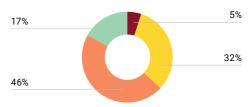
Former Financial Services Professionals



Former TMT* Professionals



Former Corporate Sectors Professionals



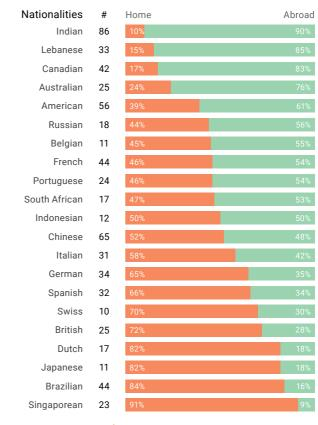
After INSEAD



^{*} TMT stands for Technology, Media & Telecommunications.

Total: 834 Regions # Home Abroad North America 98 Northern Europe 13 Central / Eastern Europe 60 Southern Europe 102 Asia Pacific 274 Africa / Middle East 77 Latin America 63 Western Europe 147

Within selected nationalities*



^{*} Includes nationalities with more than 10 participants

COMPENSATION TRENDS BY COUNTRY

Overall Annual Mean Salary Overall Annual Median Salary Overall Median Sign-on Bonus* Overall Median
Performance Bonus*

US\$ 110,400

US\$ 109,800

US\$ 27,000

US\$ 23,900

* 66% of salaries overall reported with sign-on bonus and 76% with performance bonus

By country in local currency*	#	Range	Mean	Median	Median Sign-on Bonus*	Median Performance Bonus*
Australia (A\$)	17	118,000 - 250,000	155,100	150,000	40,000	30,000
Belgium (€)	7	70,000 - 108,500	90,800	95,000	-	-
Brazil (Real)	40	200,000 - 665,000	339,800	322,700	129,000	106,900
Canada (C\$)	8	90,000 - 190,000	135,900	135,050	30,000	40,000
China (RMB)	38	300,000 - 1,113,000	700,300	750,000	150,000	190,000
Czech Republic (Koruna)	5	1,875,000 - 2,815,500	2,192,300	2,111,600	-	-
France (€)	34	65,000 - 160,000	89,200	85,000	24,000	15,000
Germany (€)	42	65,000 - 175,000	98,900	100,000	20,000	20,000
Hong Kong (HK\$)	12	674,100 - 1,200,000	921,000	948,500	193,000	295,650
India (Rupee)	8	2,200,000 - 6,000,000	4,105,000	3,770,000	-	900,000
Indonesia (Rupiah)	9	650,000,000 - 1,720,000,000	1,249,555,600	1,230,000,000	214,000,000	400,000,000
Italy (€)	18	60,000 - 100,000	76,200	75,000	20,000	15,000
Japan (¥)	13	4,650,000 - 20,000,000	11,168,100	11,000,000	3,000,000	2,400,000
Korea (Won)	6	72,400,000 - 119,956,400	112,030,300	119,956,400	45,665,200	23,991,300
Lebanon (LBP)	5	63,732,900 - 197,268,600	156,904,400	197,268,600	-	-
Malaysia (Ringgit)	6	216,000 - 400,000	333,300	377,900	-	75,000
Netherlands (€)	25	51,000 - 155,000	90,700	89,000	6,000	15,000
Norway (NOK)	5	585,000 - 1,300,000	960,300	1,000,000	-	-
Poland (PLN)	5	300,000 - 360,900	332,500	339,700	-	-
Portugal (€)	11	65,000 - 84,000	68,200	65,000	17,100	15,000
Russia (Ruble)	9	3,600,000 - 7,284,400	6,162,200	6,847,300	-	2,447,600
Singapore (S\$)	73	72,000 - 320,000	145,900	145,000	20,000	35,000
South Africa (Rand)	8	700,000 - 1,380,000	1,098,900	1,091,000	-	500,000
Spain (€)	30	48,000 - 102,000	76,900	78,000	20,000	20,000
Switzerland (CHF)	30	75,500 - 300,000	139,500	139,050	40,000	26,700
Thailand (Baht)	6	1,440,000 - 3,600,000	2,473,300	2,280,000	-	500,000
UAE (Dirham)	64	360,000 - 668,000	486,600	477,600	100,000	93,400
United Kingdom (£)	134	50,000 - 156,000	83,300	82,800	25,000	16,800
USA (US\$)	47	60,000 - 200,000	137,500	145,000	25,000	30,000
Total	715					

^{*} where at least 5 salaries were reported Salary data includes returnees and / or sponsored students to best represent choices INSEAD MBA graduates make

By Region*	#	Range US\$	Mean US\$	Median US\$	Median Sign-on Bonus US\$*	Median Performance Bonus US\$*
Africa / Middle East	86	42,000 - 181,800	125,100	130,000	30,000	25,000
Asia Pacific	197	32,900 - 238,600	103,300	107,400	20,850	23,000
Central / Eastern Europe	28	41,800 - 132,500	95,000	96,950	30,450	22,700
Latin America	50	45,500 - 187,600	94,900	91,000	36,050	30,000
North America	55	60,000 - 200,000	132,800	138,000	25,000	30,000
Northern Europe	11	72,500 - 161,200	112,000	116,100	-	25,100
Southern Europe	64	57,300 - 143,200	90,400	89,500	23,900	17,900
Western Europe	288	60,900 - 308,000	115,200	111,950	29,800	23,800
Total	779	·				

^{*} where at least five salaries or bonuses were reported Salary data include returnees and / or sponsored students to best represent choices INSEAD MBA graduates make

How salaries have evolved within selected countries: comparison over 5 years in local currency (median salary)

	2018	2017	2016	2015	2014
Brazil (Real)	322,700	292,500	280,000	250,000	230,000
France (€)	85,000	85,000	85,000	80,000	80,000
Germany (€)	100,000	100,000	92,400	95,000	95,000
Singapore (S\$)	145,000	144,500	140,000	140,000	145,000
Switzerland (CHF)	139,050	135,000	135,000	135,000	135,000
United Kingdom (£)	82,800	81,500	80,000	75,000	75,000
USA (US\$)	145,000	131,000	130,000	120,000	128,000

Exchange Rates*

Currency	per US\$	Currency	per US\$	Currency	per US\$
Australia (A\$)	0,758433	India (Rupee)	0,014966	Poland (PLN)	0,281098
Brazil (Real)	0,282171	Indonesia (Rupiah)	0,000072	Russia (Ruble)	0,016394
Canada (C\$)	0,7775	Japan (Y)	0,009095	Singapore (S\$)	0,745697
China (RMB)	0,153424	Korea (Won)	0,000917	South Africa (Rand)	0,077761
Czech Republic (Koruna)	0,04663	Lebanon (LBP)	0,000659	Switzerland (CHF)	1,026787
Eurozone (€)	1,193244	Malaysia (Ringgit)	0,250019	Thailand (Baht)	0,030987
Hong Kong (HK\$)	0,127586	Norway (NOK)	0,123994	UAE (Dirham)	0,272219

^{*} Source: Oanda.com - average exchange rate 01/12/2017 - 30/09/2018 - from graduation date of 1st class (17D) to 3 months out of 2nd class (18J)

MANAGEMENT CONSULTING

4%

2%



Nationality







Within Asia Pacific



* includes countries where fewer than 5 jobs were reported: Hong Kong. India, Japan, Malaysia, Philippines, Taiwan, Thailand and Vietnam



Within Africa / Middle East

United Arab Emirates	86%
Other*	14%

* includes countries where fewer than 5 jobs were reported: Angola, Iran,



Within Furone

Within Europe	
United Kingdom	33%
Spain	10%
Germany	8%
France	8%
Italy	7%
Netherlands	7%
Switzerland	6%
Portugal	5%
Russia	3%
Norway	2%
Other*	12%

includes countries where fewer than 5 jobs were reported: Armenia, Austria, Belgium, Croatia, Czech Republic, Denmark, Greece, Hungary, Ireland, Poland, Romania, Sweden, Turkey and Ukraine

* includes countries where fewer than 5 jobs were reported: Canada, Colombia, Chile, Mexico and Panama

Within Americas United States

Brazil

Other*



How did they find their job?

42%

42%

16%

	π-	/0
Career Development Centre / Alumni network	248	58%
Returnees / Sponsored Students	133	31%
Summer Internship*	38	9%
Own contacts	10	2%
Creating own company	1	0%
Total	430	100%

Summer Internship is only open to the December class (2 months, July-August). Considering December class only, 19% found their job via summer internship.

Lebanon, South Africa and Swaziland

MANAGEMENT CONSULTING SALARIES AND BONUSES

 Overall Annual
 Overall Annual
 Overall Median
 Overall Median

 Mean Salary
 Median Salary
 Sign-on Bonus*
 Performance Bonus*

US\$ 113,800 US\$ 113,400 US\$ 27,000 US\$ 24,000

^{* 79%} of Management consulting salaries were reported with sign-on bonus and 86% with performance bonus

By Region*	#	Range US\$	Mean US\$	Median US\$	Median Sign-on Bonus USS*	Median Performance Bonus USS*
Africa / Middle East	69	75,400 - 181,800	131,600	130,000	28,600	25,450
Asia Pacific	88	46,000 - 135,500	109,400	114,450	22,800	24,400
Central / Eastern Europe	17	81,900 - 132,500	106,200	102,500	30,450	23,300
Latin America	32	73,400 - 163,700	91,700	91,000	41,050	28,500
North America	27	95,000 - 180,000	145,000	147,000	25,000	35,000
Northern Europe	7	92,600 - 161,200	118,200	116,100	-	24,800
Southern Europe	49	71,600 - 121,700	90,600	89,500	23,900	17,900
Western Europe	133	74,300 - 175,500	115,800	113,400	28,350	22,050
Total	422					

Within Selected Countries*	#	Range US\$	Mean US\$	Median US\$	Median Sign-on Bonus US\$*	Median Performance Bonus US\$*
Australia	15	89,500 - 133,500	113,600	113,800	30,300	22,800
Brazil	25	73,400 - 163,700	90,300	91,000	46,500	28,200
China	20	46,000 - 135,500	117,500	122,700	23,000	30,700
France	17	90,700 - 129,000	110,000	112,200	29,800	18,500
Germany	16	113,400 - 131,300	124,900	125,300	17,900	23,900
Indonesia	5	79,200 - 123,800	93,600	88,600	-	-
Italy	15	83,500 - 119,300	91,900	89,500	23,900	-
Netherlands	14	102,600 - 131,300	108,300	107,400	7,200	17,900
Portugal	10	77,600 - 100,200	81,200	77,600	20,400	-
Russia	6	111,000 - 119,300	114,000	113,400	-	47,700
Singapore	31	64,100 - 126,800	111,800	116,300	16,400	26,100
Spain	20	76,400 - 121,700	94,500	94,300	23,900	23,900
Switzerland	12	121,200 - 162,200	142,000	141,200	-	27,450
United Arab Emirates	61	98,000 - 181,800	133,900	130,000	27,200	26,550
United Kingdom	69	74,300 - 175,500	112,900	112,100	32,100	20,150
United States	24	95,000 - 180,000	146,100	147,000	25,000	35,000
Total	360					

^{*} where at least 5 salaries were reported

INSEAD GLOBAL TALENT NETWORKING FORUMS

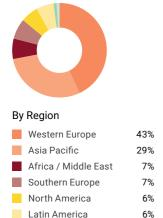
Organised by the Career Development Centre in Dubai, Paris and Singapore.







FINANCIAL SERVICES







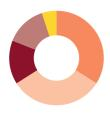
Within Europe

United Kingdom
Germany
Spain
Other*



Wi	thin Asia Pacific	
	Singapore	38%
	Hong Kong	19%
	Japan	13%
	Other*	30%

^{*} includes countries where fewer than 5 jobs were reported: Austria, France, Hungary, Italy, Norway, Portugal, and Switzerland.



Northern Europe

Central / Eastern Europe



63%

11%

9%

17%

By Sub-Sector

Investment Banking / Banking / Sales & Trading	34%
Private Equity / Venture Capital	32%
Investment Management / Hedge Funds	15%
Other Financial Services	14%
Real Estate	5%

1%

1%

By Top Job Title

	Analyst / Associate / Senior Associate	58%
	Manager / Consultant	17%
	Vice President / Director / Principal	16%
	CEO / Founder / Partner	7%
	Other	2%


How did they find their job?

_ , ,	#	%
Career Development Centre / Alumni network	45	36%
Own contacts	32	26%
Returnees / Sponsored Students	19	15%
Summer Internship*	22	17%
Creating own company	7	6%
Total	125	100%

^{*} Summer Internship is only open to the December class (2 months, July-August). Considering December class only, 33% found their job via summer internship.

^{*} includes countries where fewer than 5 jobs were reported: Australia, China, India, Indonesia, New Zealand, Philippines and Thailand.

FINANCIAL SERVICES SALARIES AND BONUSES



Overall Annual Mean Salary Overall Annual Median Salary Overall Median Sign-on Bonus* Overall Median
Performance Bonus*

US\$ 112,900

US\$ 108,000

US\$ 31,100

US\$ 56,850

 $^{^{\}star}$ 46 % of finance salaries were reported with sign-on bonus and 63% with performance bonus

By Sub-Sector*	#	Range US\$	Mean US\$	Median US\$	Median Sign-on Bonus US\$*	Median Performance Bonus US\$*
Investment Banking / Banking / Sales & Trading	40	54,400 - 238,600	118,800	108,000	43,200	54,000
Investment Management / Hedge Funds	15	38,200 - 200,000	116,100	108,000	26,000	60,800
Other Financial Services	7	72,800 - 168,000	102,400	91,700	-	-
Private Equity / Venture Capital	34	67,500 - 189,000	111,800	108,250	18,600	55,100
Total	96					

By Top Job Title*	#	Range US\$	Mean US\$	Median US\$	Median Sign-on Bonus US\$*	Median Performance Bonus US\$*
Analyst / Associate / Senior Associate	68	71,500 - 182,300	113,700	108,550	40,500	59,700
Manager / Consultant	18	38,200 - 210,600	93,600	89,750	11,700	30,450
Vice President / Director/ Principal	16	77,600 - 238,600	132,700	117,150	-	71,600
Total	102					

By Region*	#	Range US\$	Mean US\$	Median US\$	Median Sign-on Bonus US\$*	Median Performance Bonus US\$*
Africa / Middle East	8	54,400 - 120,000	95,900	101,200	-	39,150
Asia Pacific	27	38,200 - 238,600	120,800	119,300	24,900	55,350
Latin America	7	56,400 - 168,000	94,300	90,300	-	36,100
North America	6	70,000 - 200,000	110,600	98,500	-	-
Southern Europe	9	71,600 - 107,400	86,800	83,500	-	38,150
Western Europe	46	67,500 - 210,600	120,400	109,600	40,500	60,800
Total	103					
Within Europe*	#	Range US\$	Mean US\$	Median US\$	Median Sign-on Bonus US\$*	Median Performance Bonus US\$*
Within Europe* Germany	# 7	. •			Sign-on	Performance

36

49

Within Asia Pacific*	#	Range US\$	Mean US\$	Median US\$	Median Sign-on Bonus US\$*	Median Performance Bonus US\$*
Hong Kong	5	100,000 - 140,000	123,000	127,600	-	-
Japan	5	72,800 - 168,300	106,400	100,000	-	-
Singapore	11	85,800 - 238,600	129,900	119,300	18,600	44,700
Total	21					

67,500 - 210,600 122,000 109,400 41,900

67,500

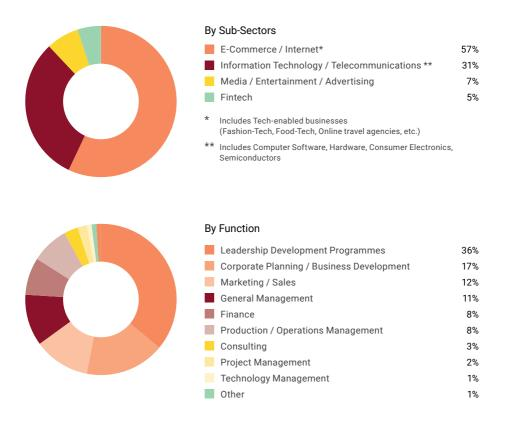
Within Latin America*	#	Range US\$	Mean US\$	Median US\$	Median Sign-on Bonus US\$*	Median Performance Bonus US\$*
Brazil	6	56,400 - 168,000	95,000	91,000	-	36,100
Total	6					

United Kingdom

Total

^{*} where at least 5 salaries were reported

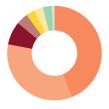
TECHNOLOGY, MEDIA AND TELECOMMUNICATION



How did they find their job?

	π-	/0
Career Development Centre / Alumni network	102	71%
Own contacts	16	11%
Summer Internship*	13	9%
Creating own company	11	8%
Returnees / Sponsored Students	2	1%
Total	144	100%

^{*} Summer Internship is only open to the December class (2 months, July-August). Considering December class only, 33% found their job via summer internship.




By Region

-,	eg.e	
	Western Europe	44%
	Asia Pacific	34%
	North America	8%
	Africa / Middle East	4%
	Central / Eastern Europe	3%
	Latin America	3%
	Southern Europe	3%
	Northern Europe	1%



Within Europe





Within Asia Pacific

	Within Asia i acinc	
5	Singapore	45%
5	China	14%
5	Korea	14%
5	Other*	27%
.		

^{*} includes countries where fewer than 5 jobs were reported: Czech Republic, Ireland, Italy, Poland, Romania, Russia, Spain, Sweden and Switzerland.

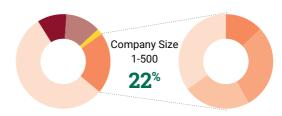
* includes countries where fewer than 5 jobs were reported: Australia, Hong Kong, India, Indonesia, Japan, Malaysia, and Thailand.



Within Americas

United States	70%
Other*	30%

includes countries where fewer than 5 jobs were reported:
 Brazil and Colombia



By Company Size (No. of Employees)

> 10 000	55%
5001 - 10 000	10%
1001 - 5000	12%
501 - 1000	2%
1 - 500	22%

By Company Size 1-500 (No. of Employees)

201 - 500	13%
51 - 200	29%
11 - 50	23%
1 - 10	35%

TECHNOLOGY, MEDIA AND TELECOMMUNICATION SALARIES AND BONUSES



Overall Annual Mean Salary Overall Annual Median Salary Overall Median Sign-on Bonus* Overall Median
Performance Bonus*

US\$ 102,800

US\$ 104,000

US\$ 24,450

US\$ 19,550

 $^{^{\}star}~$ 67% of TMT salaries were reported with sign-on bonus and 57% with performance bonus

By Sub-Sector*	#	Range US\$	Mean US\$	Median US\$	Median Sign-on Bonus US\$*	Median Performance Bonus US\$*
E-Commerce / Internet	77	32,900 - 170,800	95,800	101,400	26,850	16,900
Fintech	5	67,500 - 165,100	105,900	89,500	-	-
Information Technology / Telecommunications	39	57,600 - 187,600	111,100	110,000	20,950	19,550
Media / Entertainment / Advertising	8	85,000 - 185,000	127,600	124,600	33,800	-
Total	129					

By Function*	#	Range US\$	Mean US\$	Median US\$	Median Sign-on Bonus US\$*	Median Performance Bonus US\$*
Corporate Planning / Business Development	25	54,000 - 185,000	104,200	107,400	16,400	17,500
Finance	12	57,300 - 187,600	102,300	98,900	12,200	24,500
General Management	8	59,700 - 165,100	110,800	113,750	-	-
Leadership Development Programmes	49	73,600 - 155,100	105,200	105,000	40,000	22,300
Production / Operations Management	9	45,500 - 137,200	94,400	89,500	-	-
Marketing / Sales	16	32,900 - 125,300	91,400	94,000	22,750	16,400
Total	119					

By Region*	#	Range US\$	Mean US\$	Median US\$	Median Sign-on Bonus US\$*	Median Performance Bonus US\$*
Asia Pacific	43	32,900 - 170,800	95,500	93,500	14,900	18,900
Latin America	5	45,500 - 187,600	112,000	88,000	-	-
North America	11	85,000 - 165,000	129,800	130,000	25,000	20,000
Western Europe	59	60,900 - 185,000	106,100	104,000	29,800	19,700
Total	118					

Within Europe*	#	Range US\$	Mean US\$	Median US\$	Median Sign-on Bonus US\$*	Median Performance Bonus US\$*
France	6	82,700 - 101,400	98,300	101,400	27,400	-
Germany	13	77,600 - 155,100	106,800	105,000	25,100	16,550
Netherlands	6	60,900 - 185,000	117,700	112,750	-	-
United Kingdom	20	67,500 - 124,200	98,800	104,000	60,800	15,200
Total	45					

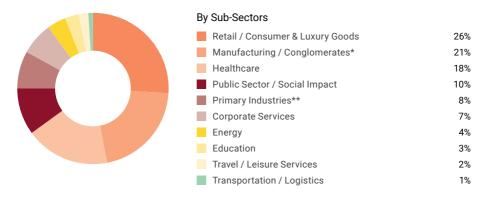
Within Asia Pacific*	#	Range US\$	Mean US\$	Median US\$	Median Sign-on Bonus US\$*	Median Performance Bonus US\$*
China	6	75,600 - 170,800	99,100	85,950	-	29,800
Korea	6	66,400 - 110,000	102,700	110,000	41,900	22,000
Singapore	19	67,100 - 149,100	103,400	98,400	10,100	18,600
Total	31					

Within North America*	#	Range US\$	Mean US\$	Median US\$	Median Sign-on Bonus US\$*	Median Performance Bonus US\$*
United States	11	85,000 - 165,000	129,800	130,000	25,000	20,000
Total	11					

^{*} where at least 5 salaries or bonuses were reported

CORPORATE SECTORS SALARIES AND BONUSES

(Excluding Technology, Media & Telecommunications)



- includes Automotive, Aviation and aerospace, Building Materials, Construction, Electrical/Electronic Manufacturing, Machinery, Mechanical or Industrial Engineering
- ** includes Agriculture, Chemicals, Mining & Metals and Plastics.

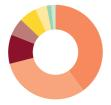


^{*} includes Legal, Logistics/Purchasing, Production / Operations Management

How did they find their job?

_ , ,	#	%
Career Development Centre / Alumni network	65	48%
Own contacts	35	27%
Returnees / Sponsored Students	21	16%
Creating own company	10	7%
Summer Internship**	3	2%
Total	135	100%

Summer Internship is only open to the December class (2 months, July-August). Considering December class only, 4% found their job via summer internship.



By Region

	Western Europe	40%
	Asia Pacific	31%
	North America	10%
	Africa / Middle East	6%
	Central / Eastern Europe	6%
	Latin America	4%
	Northern Europe	1.5%

1.5%



Within Europe





Within Asia Pacific

Singapore	34%
China	26%
Japan	14%
Other*	26%

^{*} includes countries where fewer than 5 jobs were reported: Belgium, Czech Republic, Denmark, Georgia, Greece, Kazakhstan, Liechtenstein, Poland, Romania, Russia, and Spain.

* includes countries where fewer than 5 jobs were reported: Cambodia, Hong Kong, India, Indonesia, Pakistan, Philippines and Thailand.

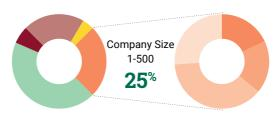


Southern Europe

Within Americas

United States	58%
Brazil	26%
Other*	16%

 includes countries where fewer than 5 jobs were reported: Canada and Chile.



By Company Size (No. of Employees)

> 10 000	44%
5001 - 10 000	6%
1001 - 5000	21%
501 - 1000	4%
1 - 500	25%

By Company Size 1-500 (No. of Employees)

(140	. or Employees)	
	201 - 500	18%
	51 - 200	18%
	11 - 50	38%
	1 - 10	26%

CORPORATE SECTORS SALARIES AND BONUSES

(Excluding Technology, Media & Telecommunications)

Overall Annual Mean Salary Overall Annual Median Salary Overall Median Sign-on Bonus* Overall Median
Performance Bonus*

US\$ 104,700

US\$ 98,200

US\$ 20,500

US\$ 17,900

^{* 37%} of corporate sector salaries were reported with sign-on bonus and 73% with performance bonus

By Sub-Sector*	#	Range US\$	Mean US\$	Median US\$	Median Sign-on Bonus US\$*	Median Performance Bonus US\$*
Corporate Services	9	42,300 - 190,900	112,800	110,000	-	15,000
Energy	5	69,900 - 308,000	146,600	124,500	-	-
Healthcare	22	53,900 - 208,800	105,600	98,350	20,000	19,050
Manufacturing / Conglomerates	27	62,600 - 179,000	103,300	99,200	19,350	16,650
Primary Industry	11	53,700 - 119,300	91,600	85,800	-	12,900
Public Sector / Social Impact	11	36,000 - 175,900	88,800	85,900	-	-
Retail, Consumer & Luxury Goods	32	42,000 - 181,900	109,500	105,650	35,000	18,100
Total	117					

See page 25 for details of sub-sectors

By Function*	#	Range US\$	Mean US\$	Median US\$	Median Sign-on Bonus US\$*	Median Performance Bonus US\$*
Corporate Planning / Business Development	30	42,300 - 208,800	105,200	97,950	18,200	19,400
Finance	7	44,600 - 308,000	115,800	100,000	-	-
General Management	20	41,800 - 181,900	100,000	95,500	-	20,300
Leadership Development Programmes	32	57,600 - 179,000	113,200	110,750	27,050	24,300
Management Consulting	8	91,700 - 175,900	134,900	133,500	-	15,400
Marketing / Sales	13	53,900 - 111,600	84,600	87,800	7,050	12,200
Project Management	6	36,000 - 117,100	73,100	72,500	-	-
Total	116					

By Region*	#	Range US\$	Mean US\$	Median US\$	Median Sign-on Bonus US\$*	Median Performance Bonus USS*
Africa / Middle East	7	42,000 - 175,900	100,600	98,000	-	-
Asia Pacific	39	36,000 - 181,900	85,900	79,800	11,900	15,000
Central / Eastern Europe	7	41,800 - 131,300	80,500	78,700	-	-
Latin America	6	57,600 - 135,400	98,200	93,700	22,600	35,750
North America	11	60,000 - 170,000	118,100	117,000	10,000	21,350
Western Europe	50	72,900 - 308,000	119,700	113,400	23,900	16,850
Total	120					

Within Europe*	#	Range US\$	Mean US\$	Median US\$	Median Sign-on	Median Performance
		033	033	033	Bonus US\$*	Bonus US\$*
France	10	83,500 - 190,900	108,400	98,450	-	10,100
Germany	6	81,100 - 208,800	121,900	116,350	-	-
Netherlands	5	83,500 - 119,300	96,900	95,500	-	-
Switzerland	14	77,600 - 308,000	148,200	146,700	41,100	32,050
United Kingdom	9	72,900 - 135,000	102,200	101,300	13,500	17,000
Total	44					

Within Asia Pacific*	#	Range US\$	Mean US\$	Median US\$	Median Sign-on Bonus US\$*	Median Performance Bonus US\$*
China	10	68,700 - 127,300	89,100	85,950	-	14,550
Japan	6	42,300 - 181,900	96,600	66,250	-	21,800
Singapore	12	53,700 - 126,800	90,400	94,300	-	16,100
Total	28					

Within Americas*	#	Range US\$	Mean US\$	Median US\$	Median Sign-on Bonus US\$*	Median Performance Bonus US\$*
Brazil	5	57,600 - 135,400	98,600	91,400	-	39,500
United States	9	60,000 - 170,000	122,700	125,000	-	21,350
Total	14					

^{*} where at least 5 salaries or bonuses were reported



ENTREPRENEURSHIP

4% of the 2018 graduates are entrepreneurs

The mission of the Rudolf and Valeria Maag INSEAD Centre for Entrepreneurship (ICE) is to accelerate the entrepreneurial ambitions of INSEAD students. We do this by providing inspiration, driving team formation, and facilitating venture development through activities like Start-up Bootcamp, mentorship opportunities with Entrepreneurs in Residence, and the INSEAD Venture Competition. Aspiring entrepreneurs can also participate in our dynamic entrepreneurship ecosystem by connecting with and learning from INSEAD alumni who have founded successful start-ups.



By Type of Company Created

Startup
Acquiring a Company
Joining a New Venture as a Partner or an Executive/Employee
Social Venture
Returning to own Venture



By Region

Western Europe	41%
Asia Pacific	25%
Africa / Middle East	14%
North America	10%
Central / Eastern Europe	10%



By Sector

48%

18%

15%

11% 8%

Information Technology / Telecommunications	13%
E-Commerce / Internet	11%
Fintech	8%
Media / Entertainment / Advertising	8%
Corporate Sectors	
Retail, Consumer & Luxury Goods	13%
Healthcare	8%
Education	3%
Manufacturing / Conglomerates	3%
Primary Industry	3%
Public Sector / Social Impact	3%
Financial Services	24%
Management Consulting	3%

Technology, Media & Telecommunications

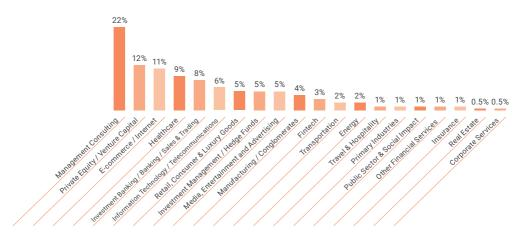
SUMMER INTERNSHIPS / PROJECTS

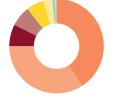
67% of our December 2018 class did a summer internship or project

By Sector

Total: 363

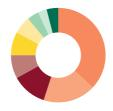
40% of students did an internship within a startup or small / mid-size business (< 500 employees)





By Region

by region		
	Western Europe	
	Asia Pacific	
	Africa / Middle East	
	Southern Europe	
	North America	
	South America	
	Northern Europe	
	Eastern Europe	



41%

34%

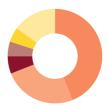
7.5%

7%

6% 4% 1% 0.5%

Within Europe			
United Kinge	dom 37%		
France	18%		
Germany	12%		
Spain	8%		
Netherlands	8%		
Switzerland	6%		
Luxembourg	g 4%		
Italy	3%		
Other*	4%		

includes countries where fewer than 5 jobs were reported: Denmark, Greece, Norway, Portugal, Russia and Sweden.



Within Asia Pacific

Singapore	44%
China	25%
Indonesia	6%
Hong Kong	5%
India	5%
Other*	15%

includes countries where fewer than 5 jobs were reported: Australia, Cambodia, Japan, Korea, Philippines, Taiwan, Thailand and Vietnam.

SUMMER INTERNSHIPS / PROJECTS MONTHLY BASE SALARIES

Overall Monthly Mean Salary Overall Monthly Median Salary

US\$ 5,200

US\$ 5,200

By Sector*	#	Range US\$	Median US\$
E-commerce / Internet	41	700 - 8,400	5,600
Energy	6	400 - 5,800	3,700
Fintech	9	400 - 3,500	1,450
Healthcare	34	300 - 11,600	3,700
Information Technology / Telecommunications	22	400 - 8,900	2,600
Investment Banking / Banking / Sales & Trading	29	1,200 - 10,300	8,700
Investment Management / Hedge Funds	18	900 - 11,300	5,500
Management Consulting	80	900 - 15,100	8,600
Manufacturing / Conglomerates	16	1,000 - 7,400	6,500
Media, Entertainment and Advertising	17	1,500 - 9,600	2,300
Primary Industries	5	600 - 5,800	3,000
Private Equity / Venture Capital	42	700 - 7,300	2,950
Retail, Consumer & Luxury Goods	19	500 - 9,000	3,700
Transportation	8	1,400 - 7,000	2,100
Travel & Hospitality	5	2,500 - 4,000	2,500

By Country*	#	Range US\$	Median US\$
Brazil	12	1,300 - 6,500	4,700
Canada	7	7,200 - 9,900	7,600
China	30	400 - 10,300	5,200
France	31	900 - 9,300	1,700
Germany	21	1,700 - 11,600	4,650
Hong Kong	6	1,000 - 11,300	10,700
India	6	2,200 - 10,000	3,000
Indonesia	7	1,000 - 8,200	6,600
Italy	6	4,100 - 15,100	5,600
Kenya	6	400 - 7,000	2 000
Luxembourg	7	6,500 - 8,400	6,500
Netherlands	14	500 - 11,600	4,300
Singapore	54	900 - 10,200	2,200
Spain	14	1,300 - 9,300	2,300
Switzerland	10	1,500 - 11,600	7,800
United Arab Emirates	17	2,500 - 10,800	7,500
United Kingdom	66	1,300 - 9,800	7,250
United States	15	1,000 - 12,500	5,800

^{*} where 5 or more salaries were reported | Exchange rate: Oanda, average for the period: 01/07/18 – 31/08/18

THE FORCE FOR GOOD CAMPAIGN LAUNCH

INSEAD is committed to developing the next generation of global leaders who will change the world. This €250 million fundraising campaign strives to fortify our academic excellence, drive breakthrough innovation and transform society on a global scale. − 5 October 2018









TOP EMPLOYERS OF 2018 INSEAD MBA GRADUATES

Top Employers 2018

McKinsey & Company	131 (55)
Boston Consulting Group	78 (26)
Bain & Company	65 (22)
Amazon	36
Strategy&	31 (9)
A.T. Kearney	23 (4)
Accenture	23 (5)
L.E.K. Consulting	16 (2)
Roland Berger	10 (4)
Goldman Sachs	8
OC&C Strategy Consultants	8 (1)
Restaurant Brands International	7
Morgan Stanley	6 (1)
Apple	5
Credit Suisse	5
EY-Parthenon	5 (2)

Microsoft	5
Oliver Wyman	5 (5)
Samsung	5
Agoda	4
Booz Allen Hamilton	4
Danaher	4
Dell	4
Deloitte	4 (1)
Delta Partners	4
Google	4
GSK	4 (1)
The Kraft Heinz Company	4
Nissan	4
Jber	4
Wayfair	4

 $\label{lem:numbers} \mbox{Numbers in brackets are former employees returning to the organisation after graduation.}$

WORKING WITH THE CAREER DEVELOPMENT CENTRE

The global team at the INSEAD Career Development Centre (CDC) is committed to helping MBA students find their true career passions or maximise their pre-determined goals. The CDC is comprised of 36 full-time staff located across our three campuses. Our staff mirrors the student diversity of INSEAD: CDC members represent 20 nationalities, speak 11 languages, and come from varied backgrounds including business development, recruiting, law, operations, and product management.

The CDC team includes personal career coaches, employer engagement specialists, and operations team members. Together they deliver thousands of individual sessions and workshops, host hundreds of companies on campus and co-organise with career clubs nearly 40 treks in various locations throughout the year. The CDC partners with students in their career searches, offering support from self-assessment to relationship building with employers.

Our mission is simple: Partnering with students and employers to move from here to there.

We follow a unique approach working with students known as The Personalised Career Model: Four Cs

Four Cs is a framework that informs all CDC interactions with students to ensure that engagement is on an individual level encouraging information gathering and testing to find the right industry, function and company culture fit.



Students are able to customise their career development experience with our distinctive approaches prior, during, and after their arrival on campus:

Pre-INSEAD

Prior to their arrival, students will have an opportunity to engage with CDC through a series of live webinars covering CDC basics, CV and Cover Letter creation, and Summer Experience. These webinars best position students to arrive at INSEAD ready to engage with CDC and take ownership of the world of opportunities that INSEAD provides.

Careers Core

During Period 1 and Period 2, CDC offers six core courses, eight industry overviews, and a series of Practice & Perfect sessions to equip students with the skills and competencies to find their first post-MBA job, capitalise on their current employment status, and manage their long-term career.

Careers Electives

Over the remaining three periods, CDC offers a variety of career electives covering a range of subjects. Students have the freedom and flexibility to pick and choose what is most relevant to their career paths and job search focuses.

General Enquiries

Europe Campus

T. +33 (0)1 60 72 90 90 E. careers.fb@insead.edu Asia Campus

T. +65 6799 7228

E. careers.sgp@insead.edu

Middle East Campus

T. +971 2 651 52 00

E. careers.me@insead.edu



Organisation Name	F	ull-t	ime	Int	ernshi	ips	Organisation Name	Full	-time	Inter	nships
organication rune	Hire 1 or 2	5	Hire 3+	Hire 1 or 2	5	Hire 3+	o gameator tame	Hire 1 or 2	Hire 3+	Hire 1 or 2	Hire 3+
1984 transmission ^							Apttus *	•			
A.T.Kearney *			•		1	•	AQWA			•	
AB Bernstein *	•				1	•	Arcelor Mittal	•			
AB InBev *							Arctic Stream ^	•			
Abbott *				•			Ardo	•			
AccelerAsia *							Ark Wellness *				•
AccelerateHER				•			Arla Foods *				
Accenture *			•	•			Arma Partners *			•	
Ace The Fit Inc. ^	•						Arthrex Inc.	•			
Actis *							Arthur D. Little *				
Activision Blizzard	•						ArtiCares *				
Adenia Partners	•						Ashoka *				
Aditlys	•						Asia Pacific Internet Group				
Admiral Group Plc *			•	•			(APACIG) *				
Adyen *							Asian Development Bank	•			
Agape Ace				•			Aspira			•	
Agility *							Aster DM Healthcare *				
Agoda (Booking Holdings)			•				AstraZeneca	•			
Agorapulse *							Atlas A.I.			•	
Airbnb *	•						Atomico	•			
Airsorted				•			Aurubis AG			•	
Akershus Eiendom	•						Auxenta *				
Al Mal Capital PSC *							Avencore *				
Align Technology *							Avery Dennison *				
Aliseda Inmobiliaria				•			Aviva *				
AlixPartners *							Ayala Corporation	•			
Allianz Technology SE	•						Azimo			•	
Alpha Private Equity	•						B3	•			
Alvarez & Marsal *			•				Backbase	•			
Amazon *			•		1	•	Bain & Company *		•		•
Amcor *				•			Bain Capital Private Equity	•			
American Express *				•			Balenciaga (Kering Group)	•			
AMP Capital							Bank Mandiri	•			
Amphenol *					- -	•	Bank of America				
AngelsCube *							Merrill Lynch *				
Anterra Capital				•			Banovo ^	•			
Apple *			•				BASF *	•			

Organisation Name	Full-	time	Inter	nships	Organisation Name	Full	time	Inter	ns
	Hire 1 or 2	Hire 3+	Hire 1 or 2	Hire 3+		Hire 1 or 2	Hire 3+	Hire 1 or 2	
Bayer *				•	Brighteye Ventures *				
BBOXX			•		British American Tobacco *				
Beamy - The Retail App Store *					Brookfield Global Relocation Services	•			
Benefit Cosmetics (LVMH Group) *					(BGRS) Broome *				
Bertelsmann AG *					Bulgari (LVMH Group) *				
BESIX			•		Burda Principal Investments			•	
Bill & Melinda Gates					Bytedance (Toutiao)	•			
Foundation *			•		Byton	•			
Billie.io	•				Caisse de Dépôt et				
BindEx Machinery Co.,Ltd	•				Placement du Quebec	•			
Biofourmis			•		(CDPQ)				
Biogeneration Ventures			•		Canada Goose	•			
BioSerenity *			•		Canon *				
Biotraq			•		Capillary Technologies	•			
Biotronik *					Capital Group				
Birchbox *					American Funds *				
BlackRock	•				Careem *	•			
Blasonné ^			•		Careme			•	
Blueground			•		Cargill	•			
BM Holdings	•				Carousell *				
BMW Group *					Cartier (Richemeont)			•	
BMW i Ventures	•				CDC Group *			•	
BNL Gruppo *					Celonis SE *				
BNP Paribas *	•				Cerberus Operations	•			
Boehringer Ingelheim *					and Advisory Company				
Booking.com	•				Cerner Corporation *				
(Booking Holdings)					Chalhoub Group *				
Booster			•		Change NOW *			•	
Booz Allen Hamilton *		•	•		Charme Capital Partners			•	
Borouge	•				Chevron *	•			
Boston Consulting Group * Boston Scientific		•		•	China Fortune Land Development (CFLD) *	•			
Boubyan Petrochemical					Circles.Life *				
BP *					Cisco *	•		•	
Bridges Fund Management	k •				Citi *			-	

Organisation Name	Full-	time	Interr	nships	Organisation Name	Fu	ıll-time	Э	Interi	nshi
	Hire 1 or 2	Hire 3+	Hire 1 or 2	Hire 3+		Hire 1 or 2		Tile 3+	Hire 1 or 2	0
Climate-KIC *					Dataiku	•				
Clinton Health					DBS *	•			•	
Access Initiative *					DeepCloud AI ^	•				
Coast2Coast Capital	•				Deezer					(
CognaLearn *					Deliveroo *	•			•	
Cognite			•		Delivery Hero *	•				
Coherent Capital					Dell		•		•	
Advisors, Ltd *					Deloitte *		•			(
Colgate-Palmolive *					Delta Partners *		-		•	
Coller Capital *	•				Deutsche Bank	•			•	
Consolidated Edison	•				DFS Group Limited				•	
Coorpacademy *					(LVMH Group) *					
Cornerstone Research *					DHL*					
Coty			•		Didi Chuxing	•				
COUP Urban Mobility S.L			•		Disperse.io	•				
Coya AG			•		Distell	•				
Creandum	•				DJI				•	
Creatella			•		Doctolib *					
Credit Suisse *		•		•	DreamQuarks *					
Crescent Group *					DuPont *					
Crossboundary	•				Dyson	•				
Crunchtime			•		Earlybird Venture Capital				•	
CSOP Asset Management			•		Echo				•	
CVC Capital Partners			•		EF Education First *	•				
CYLAD Consulting *					EFA Group				•	
Dai-ichi Seiko *			•		Egremont International					
Daimler *					Stone & River *					
Dairy Farm					Element AI	•				
(Jardine Matheson) *					Eli Lilly and Company *	•				
Daiwa Capital Markets *					Elistair				•	
Dalberg Global					EMAAR *					
Development Advisors *					Emerging Capital Partners				•	
Dana Cita			•		Emerson *					
Danaher Corporation *		•			Emirates Leisure *					
Daniel Wellington *					Empírica Investimentos				•	
Danone *	•				Energy Access Ventures	•				
Dassault Systèmes *					Engie *				•	

Organisation Name	Full-	time	Inter	nships	Organisation Name	Fu	Full-time		Internship	
	Hire 1 or 2	Hire 3+	Hire 1 or 2	Hire 3+		Hire 1 or 2	e 3+	Hire 1 or 2	; 	
Enso Ventures *					Franklin Templeton	•				
Equitativa Group *					International					
Ericsson *					FUGRO *					
Ethos private equity	•				Fuld & Company	•				
Eunimart *					Futurelabs Ventures	•		•		
Eurasian Resources Group *					G=mc2 *					
European Bank for					Gavi			•		
Reconstruction and					GBS Finance	•				
Development (EBRD) *					GCPH	•				
Everstone Capital *					General Motors *					
Exact *	•				Generation Investment					
Exergy			•		Management					
Expedia	•				GGS Associates *					
EY-Parthenon *		•			Global Fund to					
Facebook	•				End Modern Slavery					
Faction ^	•				Global Leisure Partners			•		
Falabella Group	•				GoCompare			•		
Fastned B.V. *	•				Go-Jek	•		•		
FDM Group *					Golden Gate Ventures	•				
Fedex *					Goldman Sachs *		•		•	
Felix Capital *					Good Pharma Dermatology *					
FinLeap *					Google *		•		•	
First Abu Dhabi Bank					Gospodarstwo Rolne	•				
(FAB) *					Government of Georgia	•				
Fitlov ^	•				Grab *				•	
Flixbus *					Gramado Parks	•				
Fluence (Siemens &					Grassroots Business Fund *					
AES joint venture)	•				GREE Ventures *					
Flywire *					Green Court Capital					
Fondo Italiano					Management					
d'Investimento					Green Grass Group			•		
Foodpanda			•		Groupe PSA *	•				
Foodstho NV ^	•				Gruss *					
Forbion Capital Partners			•		GS SHOP					
Force Over Mass Capital			•		GSK*		•		•	
Fosun Group	•		•		GSquare Capital	•				
Founders Factory *					Gulf Capital *					

Organisation Name	Ful	l-time	Intern	ships
	Hire 1 or 2	Hire 3+	Hire 1 or 2	Hire 3+
Gulf Marketing Group *				
H.I.G.			•	
H2 Equity Partners *				
Hakluyt & Company *				
Health Advances *				
Heidrick & Struggles	•			
Heinemann Asia Pacific *				
Hellman & Friedman	•			
Henkel *	•			
HgCapital	•			
Hikma Pharmaceuticals	•			
Hilti Group *		•		
Honestbee *				
Honeywell Europe SA	•		•	
Horvath & Partners *				
HSBC	•			
Hua Dan *				
Huaxing Healthcare Fund	•			
HUM Nutrition			•	
Hummingbird Technologies			•	
Hypera *	•			
I squared capital	•			
iBionext *				
IBM *				
Icefield Capital LLC *				
IDEO			•	
Ilumexico			•	
Impakter			•	
Imperial Tobacco *				
IMS Consulting Group			•	
Infineon	•			
Infocomm Media Development Authority (IMDA)				
InfraRed Capital Partners	•			
InMobi			•	

Organisation Name		Full	-time	Interi	nships
		Hire 1 or 2	Hire 3+	Hire 1 or 2	Hire 3+
Innosight *		•			
InnovaFeed		•			
Institute for Canadian Citizenship				•	
Integration Consulting				•	
Intel Corporation *		•			
International Finance Corporation (IFC) *			•	•	
International Flavors & Fragrances Inc		•			
Intigral *					
Invesco		•			
Investec Bank Ltd		•			
Investor Group Services		•			
iprice group *		•			
IQVIA *					
Islamic Corporation for the Development of the Private Sector (ICD) *					
ISUZU*					
Itau Unibanco		•		•	
J. Works, Inc.		•			
J.P. Morgan		•		•	
Japan Exchange Group, Inc.*	-				
Japan Growth Investments Alliance (J-GIA)		•			
Jardine Matheson		•			
JD.com *			•		
Jebsen and Jessen		•			
Johnson & Johnson *		•			•
Julo				•	
Kaligo Solutions *		•			
Kantar Consulting		•			
Kaodim		•			
Karl Storz		•			
Ker Juliette				•	
Kering *					

Organisation Name	Ful	ll-time	Inte	rnships	Organisation Name	Full	time	Interr	nships
	Hire 1 or 2	Hire 3+	Hire 1 or 2	Hire 3+		Hire 1 or 2	Hire 3+	Hire 1 or 2	Hire 3+
Kerry *					L'Oréal *			•	
Kinase					Loulis Mills SA	•		•	
King *	•			•	Loyal Valley Capital			•	
Kirkland & Ellis *					Loyens & Loeff	•			
Kobre & Kim LLP	•				LYFE Capital			•	
KOIS Invest *					Lynk Kenya			•	
Kora Capital Management Korea Investment			•		Maersk Management Consulting *			•	
Corporation *					Magnum Industrial Partners	•			
Kout Food Group *					Majid Al Futtaim *				
KPMG					Makeen Advisors *				
Kuwait Finance House *					Makers.do *				
L.E.K. Consulting *		•			Mango			•	
La Despensa Natural *					Manor Group			•	
Land Transport Authority					Marakon *	•			
(LTA) Singapore *					Mars & Co *				
Landis+Gyr	•				MasterCard *				
Larco	•				Mattex Group			•	
Lavan ^	•				McKinsey & Company *		•		•
Lazada *					McMakler	•			
Leet Design			•		Medica Superspeciality				
Leica Biosystems					Hospital				
(Danaher Group)					Medtronic *				•
Lenddo *					Meraki Fund			•	
Lenovo			•		Merck Group *	•			
Lesara GmbH *					Metier	•			
Libanconsult AGM	•				Microsoft *		•		•
Light Rail Manila Corp (Ayala Corp)	•				Middle East Venture Partners *				
Linet	•				Ministry of Finance of Japan	•			
LinkedIn *					Mirakl *			•	
Lion's Head Global Partners					Mithqal				•
Litasco SA/Lukoil	•				Mitsui & Co., Ltd. *				
LoanLink GMBH					Mizuho International plc *				
Lodestone Advisory Group			•		MM1 *				
Lombard Odier					Mobike *				
LongHash					Moelis & Company	•			


Organisation Name	ı	Full-1	time	Inter	nships	Organisation Name	Full	-time	Inter	nships
		Hire 1 or 2	Hire 3+	Hire 1 or 2	Hire 3+		Hire 1 or 2	Hire 3+	Hire 1 or 2	Hire 3+
Moet Hennessy (LVMH Group)	į,	•				Orange Hill * Orica *				
Mokastory *						Orrick				
Momentum Holding		•				Orsted *				
MoneySmart *	1	•				Over	•			
Monk's Hill Ventures				•		Oxford Space Systems			•	
Morgan Stanley *			•		•	Oxx VC			•	
Morrison Express				•		Pala Investments			•	
MotorK*				•		Palantir *	•			
Mutual Benefits *						Paragon Partners	•			
Namshi *						Parcel Perform *			•	
Native Spaces				•		Paris.Shopping *				
Neeuro *						Partners Group			•	
Nestlé			•			Partners in Performance				
Netflix		•				International (PIP) *	•			
Network International *						Pavilion Energy				
Newhope Group	1	•				Pawame			•	
Next47 (Siemens Group) *						PayLead			•	
Nike *						PayPal *				
Nissan Motor Corporation *			•			People Pods ^	•		•	
Nokia *				•		PepsiCo*				
Nokor Tep Foundation	1	•				Per Sé Beauty	•			
Noon.com *						Perella Weinberg Partners	•			
Norma Group		•				Philanthropy in Motion				
Novartis *						(PIM) *				
NRGene	1	•				Philips *				
Nubank		•				PHYSEE			•	
Nykaa.com		•				Pimco *	•		•	
Oakley Capital	1 -	•				Pingan Fintech			•	
Oath *						Pinnacle Advisory and				
OC&C Strategy Consultants *			•			Consulting Services (PACS) *				
Ofo *		•				Plum Food *				
Oliver Wyman *			•	•		Pô Cosmétiques ^	•			
On Running		•				Pomelo Fashion			•	
Opera Solutions *		•				Porsche *				
Oracle *						Portify			•	


Organisation Name					Organisation Name	Full-time		ime			
	Hire 1 or 2	Hire 3+	Hire 1 or 2	Hire 3+			Hire 1 or 2	Hire 3+	Hire 1 or 2		
Position Business Ltd			•		Santander		•				
Prestigious *					SAP*						
ProA Capital	•				Saudi Customs		•				
Procter & Gamble	•				SBI		•				
Prophesee *			•		Schindler Digital Group		•				
Prophet *	•				Schneider Electric *						
Prorsum Capital			•		Scrum Ventures				•		
Prudential *					SEA Group *		•				
PUMA Group *					SearchElect *						
PwC	•				Seats2meet.com (S2M) *						
Qiming Venture Partners			•		Seawood Resources				•		
Qualgro			•		Secom		•				
Qualitas Equity			•		Sendy Ltd				•		
Quandoo *					Seniorgrowth *						
Quero Education			•		Sennder				•		
QVARTZ	•				Shanghai Pharmaceutical		_				
Radiometer (Danaher Group)	•				Group Holdings Ltd.		•				
Ramboll	•				Shaza Hotels		•				
Reap ^	•				Shell *		•				
Red Oak Succession					Shopee *		•		•		
Capital ^	•				Shunwei Capital Partners				•		
Red Ventures	•				Sia Partners *						
Restaurant Brands					Sibur *		•				
International *		•		•	Siemens AG *		•				
Result	•				Siemens Management						
RF Capital	•				Consulting *				•		
Robert Bosch *					Signify						
Rockefeller Foundation *					(former Philips Lighting) *						
Rocket Internet	•				Silver Straits Capital ^		•				
Roland Berger *		•		•	Simon-Kucher & Partners *		•				
Royal Bank of Canada	•				Sinar Mas Group		•				
Russian Direct					SingTel *						
Investment Fund			•		Sinno Trading Company		•				
SailDrone *					Siteflow Solution *						
Saint Gobain *	•		•		Sixth Sense Ventures						
Samsung *		•			Advisors LLP		•				

Organisation Name	Full-	time	Interr	nships	Organisation Name	Full	-time	Inter	nship
	Hire 1 or 2	Hire 3+	Hire 1 or 2	Hire 3+	•	Hire 1 or 2	Hire 3+	Hire 1 or 2	Hiro 3+
SkinVision	•				TD Bank Group	•			
Sleek Corporate *					TDF	•			
Smartr365	•				Techstyle ^	•			
Smurfit Kappa *					Teck Resources Limited *				
Social Finance *					Tectus	•			
Social Stock Exchange *					Terra Kaffe ^	•			
Société Générale	•				Tetris Capital	•			
Sodexo *	•				The Carlyle Group	•			
SoftBank SolidEnergy Systems *	•				The Development Bank of Japan	•			
Solon Solvav *			•		The Estée Lauder Companies Inc. *				
Soug.com					The Kraft Heinz Company *		•		
(Amazon Group) *					The World Bank	•			
SQI Contracting *					Thermo Fisher Scientific	•			
SSENSE			•		ThirdWay Africa Partners	•			
Stallergenes Greer *					Thorek / Scott and Partners *				
Standard Chartered Bank	•								
Stanton Chase *					Tikehau Capital			•	
Star Capital *					Tiller Systems *	1			
StashAway *					Tokopedia	•			
Stradegi Investment Management Consulting *					Toniic * Toquity ^	•			
Strategy& *		•		•	TOSHI Technologies Ltd			•	
Summit Rock Advisors	•				Toters Delivery			•	
Swan Housing Group	•				Tower Research Capital	•			
Swiss Alternative Capital					Tracks			•	
(SACA) *					Traveloka *				
Symbiotics *					Travelzoo Ltd *				
Symphony Asia Holdings *					Tsetinis Consulting	•			
TabSquare *					Twitter *				
Tagit *					Uber *		•		•
Taiger *					UBS*	•			
Talaria Networks ^	•		•		UDS			•	
Talixo *					United Nations	•		•	
Target Global			•		Universal Diagnostics (UDX)			•	
Taxa *					Untangle AI			•	

Total: 647 organisations of which 195 hired Summer Interns and 298 Full-time Graduates

Organisation Name	Full-time		Internships		Organisation Name	Ful	Full-time		Internships	
		Hire 1 or 2	Hire 3+	Hire 1 or 2	Hire 3+		Hire 1 or 2	Hire 3+	Hire 1 or 2	Hire 3+
UTC Building &		•				Wavecell *				
Industrial Systems *						Wavy Global	•			
Vaniday				•		Wayfair *		•		
Varde Partners		•				Wego *			•	
Vedanta Resources					•	WeissBeerger			•	
Vente Privée *						WhatIf *				
Venture Builders					•	Wilson Perumal & Company	•			
Venture Founders *						Wipro Technologies *	•			
ViaVan		•				Wise&Miller *				
ViiBE				•		World Food Programme *				
Virgin Mobile *						Wowcher	•			
Visa *		•				WPP*				
Vmware		•				XSEED Education *				
Volaris Group		•				Yandex	•			
Volkswagen Group *						Yeomans Executive *				
Volt bank		•				YoRipe ^	•			
Waitrr *						Zalando *				
Walmart				•		ZEISS Group *				
Wamda Capital				•		Zenith Industrial Chemicals	•			
Warner Bros.		•				Zephyre Energy			•	
Waterland		•				ZS Associates	•			
Waterman Capital Partners		•				Zurich Insurance *				





INSEAD Europe Campus

Boulevard de Constance 77305 Fontainebleau Cedex, France Tel: +33 (0)1 60 72 40 00

INSEAD Asia Campus

1 Ayer Rajah Avenue Singapore 138676 Tel: +65 6799 5123

INSEAD Middle East Campus

Al Khatem Tower, ADGM Square Al Maryah Island Box 48049, Abu Dhabi, U.A.E Tel: +971 2 651 5200

www.insead.edu







